DIRECT DEPOSIT

BENEFITS OF DIRECT DEPOSIT

* **Peace of Mind** - with Direct Deposit, you don't have to worry about receiving your payment late because of mail delays or having your check lost or stolen.

* **Prompt Payment** - you will have access to your money earlier, since the deposit will be credited on the payment date, thus eliminating any mail delays.

* **Convenience** - If you need cash, simply go to an ATM teller to withdraw cash that has already been deposited to your account!

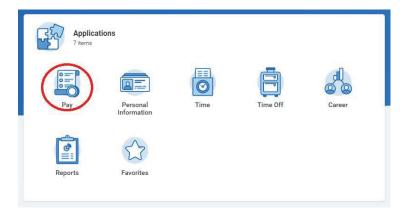
* **Freedom** - Your payment will be automatically deposited to your account, whether you are on vacation, traveling, or ill.

* **Time Savings** - with Direct Deposit, you will have more time to do the things you enjoy since you do not have to make a special trip to deposit your check.

* Weather Proofing - many times, bad weather makes getting out to deposit your check inconvenient or even hazardous. Direct Deposit by electronic funds transfer eliminates this problem

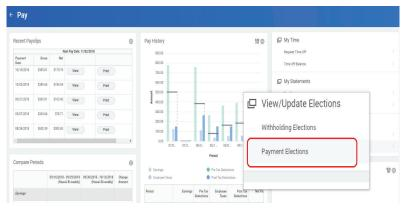
STEP 1

Select "Pay" on your workday Home page.



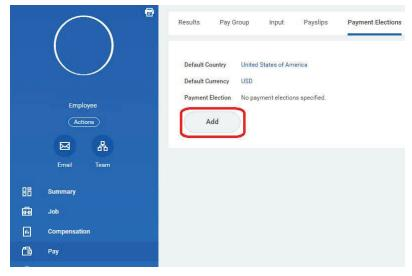
STEP 2

Select "Payment Election" under View/Update Elections.





Select "Add Account."



STEP 3 - Continued

Enter your Account Type, Bank Name, 9-digit Routing Number and Account Number. Then Select OK. *Account Number is not your 16-digit Debit Card number.

		Add account inform	nation for use when el	lecting direct deposit for payments.	Assign the account a nicknam	e for easy identific	ation later. The bank	na
		Worker Account Country Sample Check	United States of Am Joruthan Dee 479 Mare B Arguman, CS 8000 TOOM BANK NAME Arguman, CS 8000 TOOM BANK		-tab-			
		Account Inf Account Nickname Account Type Bank Name Routing Transit Nu Account Number	* (optional) * • • • •	Checking Savings				
		ок	Cancel					
	P 4 t Election	OK	Cancel					-
men e how to rr on of payn iountry	t Election sceive payments. For direct i nents. To submit a valid payr Regular Payme United States i	lepost you must first set up nene election, the last election ente		appe, if an account is not metable, return it solutions to applie the return of the solution to perform the return of the solution to applie the return of the solution of the solution to applie the return of the solution o	a the summary page and add it to the maning moved of the percentages	the list of wild account	a. If multiple elections are efficient.	allowed, designate the or
men e how to re on of payn ountry urrency of Election	t Election series payments. For direct enterts. To submit a valid payr Regular Payrov United States USD. a Allowed 10	lepost you must first set up nene election, the last election ente		distribution type of balance to capture the re	a the summary page and add it to the	smust edd up to 100 p	s finalgiptetetos ave encod	
men s how to re or of paym ountry urrency if Election	t Election series payments. For direct enterts. To submit a valid payr Regular Payrov United States USD. a Allowed 10	lepost you must first set up nene election, the last election ente	a account on the previous	distribution type of balance to capture the re	a the summary page and and it to the coming instant, of the periodity of Account	smust edd up to 100 p	sercent.	
men e how to re on of payn country Country Country of Election t Election Order	t Election solve payments. For direct or neutro. To submit a valid payment Regular Payme Usition a Atlaneed 10 b 1 fitem **Coestry	report you must find an ital mener exect exection, he last exect onto a di America Viane	a account or the provide the g	distribution type of balance to capture the re	maning amount, or the percentages	*Balanc	sercent.	
ymen ate how to re tion of payn se : Country : Currency r of Election	t Election solve payments. For direct or neutro. To submit a valid payment Regular Payme Usition a Atlaneed 10 b 1 fitem **Coestry	report you must find an ital mener exect exection, he last exect onto a di America Viane	a account or the provide the g	Payment Type	Account	*Balance	ce / Amount /	

Once your accounts have been added, designate your payment election to each account as an Amount, Percent, or Balance. The last account must be set to Balance. Then Select OK.

2018